

Charlestown Crime Report

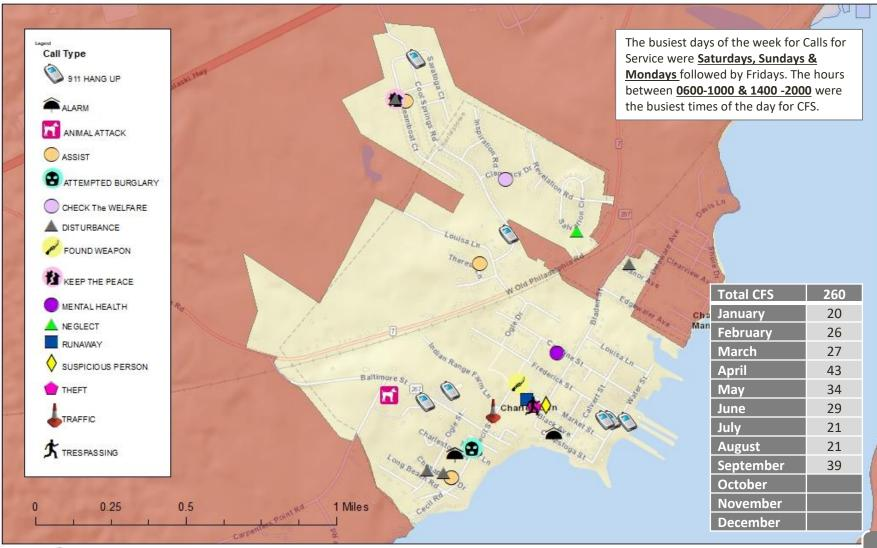
September 2024



Disclaimer

- The following statistics are based on the Cecil County Sheriff's Office (CCSO) Records Management System. Numbers are derived through case coding and geocoding mapping results (approx. 5-7% margin of error). Additionally, the following information is subject to change based upon late reporting, closures, and other unforeseen circumstances.
- Non-Officer Initiated Calls for Service (CFS) Include all calls that were dispatched. Please note that a CFS may not indicate that a crime has occurred.
- Data in this report range from September 1, 2024 through September 30, 2024.

Charlestown - Non-Officer Initiated Calls for Service September 2024





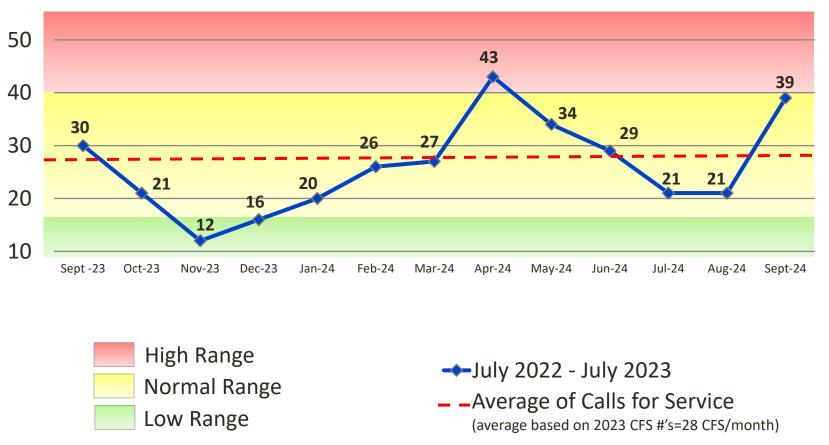
Date Completed: October 8, 2024 Completed By: Jennifer Heitz

Calls for Service – Town Limits

Total 2024 CFS: 260 (Jan. – Sept. 2024)

Total 2023 CFS: 284 (Jan. – Sept. 2023)

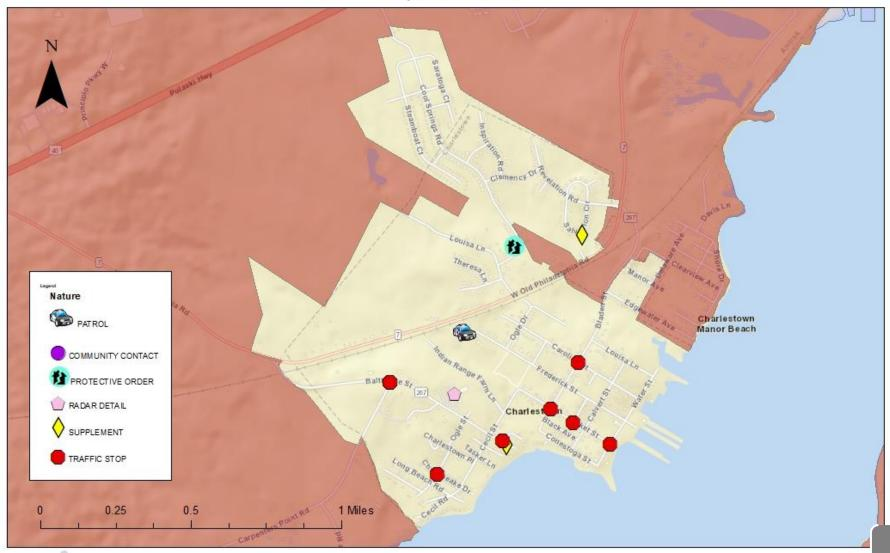
8% decrease in non-officer-initiated calls for service when comparing 2023 YTD to 2024 YTD.



2023 - 2024

Includes Calls for Service handled by the Maryland State Police

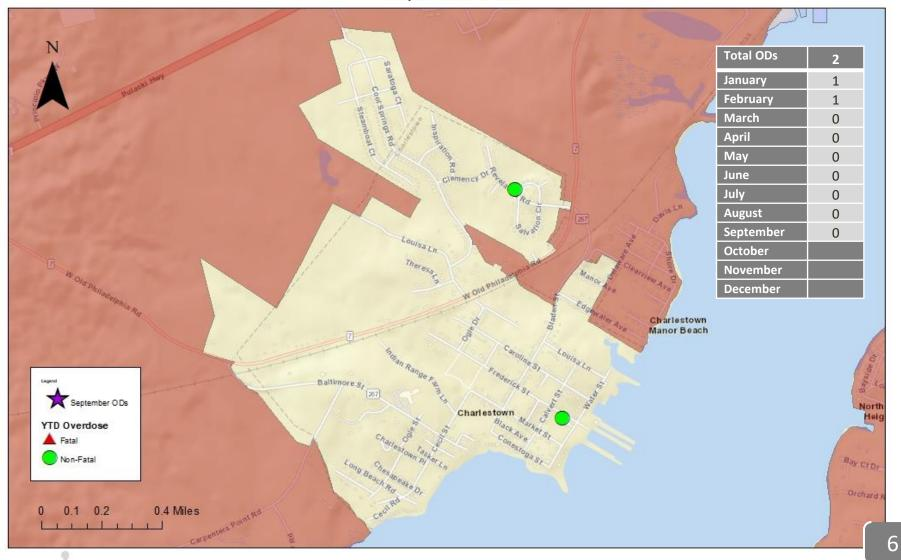
Charlestown - Officer Initiated Calls for Service September 2024





Date Completed: October 8, 2024 Completed By: Jennifer Heitz 5

Charlestown - Overdoses September 2024



Date Completed: October 8, 2024 Completed By: Jennifer Heitz

2024 Charlestown Patrol Stats

Charlestown Patrol	Jan. 2024	2024	Mar. 2024	2024	2024	2024	2024	. 2024	. 2024	Oct. 2024	Nov. 2024	Dec. 2024	YTD Stats
	an.	eb.	Aar.	vpr.	Лау	un.	ul.	vug.	ept)ct.	Jov.	Jec.	ΥT
Administrative	ſ	Гц	4	4	4	ſ	ń	4	S	0	4	Д	
Patrol Shifts Approved	10	10	10	10	20	20	20	20	20				140
Patrol Hours Approved	40	40	40	40	80	80	80	80	80				560
Patrol Hours Used	36	40	40	40	56	36	44	60	64				416
Hours Scheduled & Not Covered	0	0	0	0	0	0	0	0	0				0
Hours for Month w/Overtime Used	0	0	0	0	0	0	0	0	0				0
# Shifts Operating Radar	0	0	0	0	0	0	0	0	0				0
Hours of Overtime	0	0	0	0	0	0	0	0	0				0
Calls for Service	1	0	1	4	2	0	2	1	1				12
Calls Received/Assist Out of Town	2	0	1	0	0	0	1	0	1				5
# of Patrol/Property Checks	29	25	35	49	44	34	75	109	148				548
Traffic Enforcement													
Traffic Citations Issued (Radar)	0	0	0	2	1	0	0	1	0				4
Traffic Citations Issued (Non-Radar)	0	0	3	1	4	0	3	1	2				14
Warnings Issued (Radar)	0	0	0	5	4	1	28	8	9				55
Warnings Issued (Non-Radar)	1	0	5	5	5	2	0	6	6				30
Repair Orders Issued	0	0	0	0	0	0	0	0	0				0
Parking Citations	0	0	0	0	0	0	0	0	0				0
Criminal Warrant/Summons													
District Court Warrants Served	0	0	0	0	0	0	0	0	0				0
Circuit Court Warrants Served	0	0	0	0	0	0	0	0	0				0
Total Warrant Attempts	0	0	0	0	0	0	0	0	0				0
Criminal Summons Served	0	0	0	0	0	0	0	0	0				0
Civil Process													
Civil Papers Served	0	0	0	0	0	0	0	0	0				0
Civil Papers Attempted	0	0	0	0	0	0	0	0	0				0
Arrests													
DUI/DWI Arrest	0	0	1	0	0	0	0	0	0				1
Traffic Related Arrests	0	0	1	1	1	0	0	0	0				3
On-View/Criminal Arrest	0	0	0	0	0	0	0	0	0				0
Juvenile Arrest	0	0	0	0	0	0	0	0	0				0
Adult Arrests	0	0	0	0	0	0	0	0	0				0
Civil Citations													
CDS	0	0	0	0	0	0	0	0	0				0
Other Vahiala Storage	0	0	0	0	0	0	0	0	0				0
Vehicle Storage	<u> </u>			6		6		6	6				
# of Vehicles (Police Storage) # of Vehicles (Owners Request)	0	0	0	0	1	0	0	0	0				1
Community Contacts	0 16	0 60	0 20	0 26	0 15	0 3	0 22	0 15	1 10				1 187
Community Contacts	10	- 00	- 20-	20	15	3	22	15	10				187